



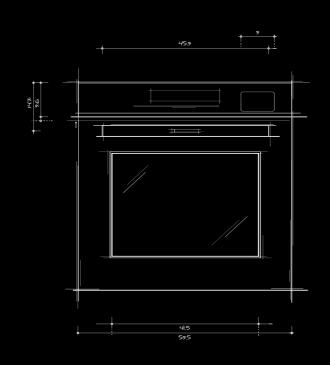




# Worlds of Blaupunkt

# Fire

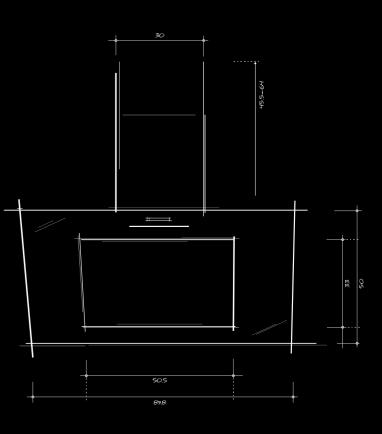
Ovens
Range cooker
Compact appliances
Microwaves
Warming drawers



# Air

Ceiling fans Wall hoods Flat hoods Fan module

42 42-43 44 45-47



# Heat

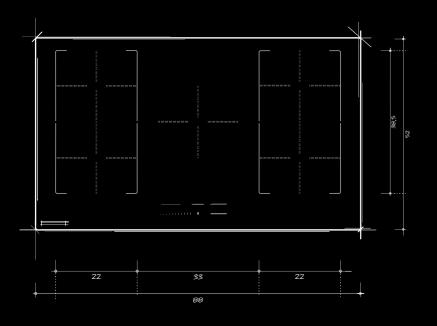
10 - 16

17

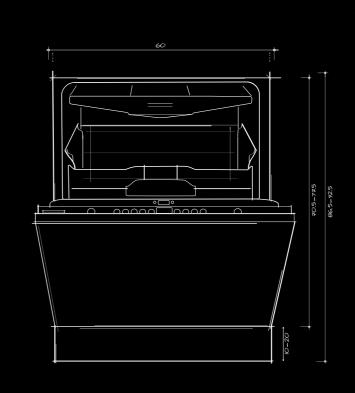
20

21

23



Hobs26-31Gas hobs34-35Hob with extractor fan39Blaupunkt Multi Control40-41



Water

Dishwasher, 60 cm, partially integrated Dishwasher, 60 cm, fully integrated Dishwasher, 60 cm, free-standing

50 50

51

Blaupunkt Additional accessories Technical Drawings 54-57 60-63

# Blaupunkt ovens – the heart of your kitchen

Crispy, delicate and fresh – all available with a simple touch! Intuitive operating concepts and clearly arranged display solutions allow your oven to produce perfect results. And when the feast is over, these practical kitchen appliances simply clean themselves.



### Smart slider

An intuitive, simple control concept for all appliances – every setting can be perfectly selected with the Smart Slider.



**Touch Control** 

Precise, innovative and very user-friendly: gently touching the Touch Control buttons is enough to select the desired setting.



### **Automatic programmes**

One touch away from the perfect result: our automatic programmes are equipped for nearly every ingredient. Cooking can't get any easier.



### Soft moving

Thanks to its advanced dampers and hinges, the oven door can be opened and closed smoothly. Just a light pull/push and the door opens or closes gently.



### **Pyrolysis**

With a simple touch, all residues from baking, frying and grilling at high temperatures are reduced to ashes that can be simply wiped away with a cloth.



### Hydrolysis

Easy cleaning at the push of a button: With the aid of heat and steam, even strong stains can be dissolved.





A uniform look for all your kitchen appliances? With the new Dark Steel oven series, this wish has become reality. The Dark Steel series presents itself in a coherent and consistent design. Equipped with the latest technical innovations, these ovens feature an elegant look that can be perfectly combined with your modern kitchen.

Experience the Dark Steel series in moving pictures now. Simply scan the QR code and watch the video.



# Ovens

### Built-in oven

### 5B50P 8590GB New

















- Voltage: 220 240 V
- Total connected load: 3.2 kW

Built-in electric oven with 11 heating types:

- Top/bottom heat
- Bottom heat
- Hot Air Eco
- Hot air
- Circulation
- Circulation grill • Vario large area grill
- Vario small area grill
- Pizza level
- Defrost function
- Dough process

- Control panel in the Dark Steel design
- Touch Control
- Smart Slider
- Digital display in white
- Quick heating
- Temperature recommendation
- Electronic temperature regulation from 30 °C 250 °C
- Pyrolytic self-cleaning
- Full glass inner door • Soft-moving door
- Dark Steel metal handle with logo
- Cooking chamber volume 721
- Flat oven walls with oven racks
- Enamelled cooking chamber
- Removable oven door for easy cleaning
- Oven lighting
- Safety switch-off
- Child protection, door lock in pyrolysis mode
- Large oven interior with 1-way telescopic extension

- Appliance dimensions:  $59.5 \times 59.5 \times 56.5$  cm
- Installation dimensions:  $60.0 \times 56.0 \times 55.0$  cm • Panel height: 96 mm



### Built-in oven

### 5B50N 8590GB New











- Voltage: 220 240 V
- Total connected load: 2.9 kW

Built-in electric oven with 11 heating types:

- Top/bottom heat
- Hot Air Eco
- Hot air
- Circulation
- Circulation grill
- Vario large area grill Vario small area grill
- Pizza level
- Defrost function
- Dough process

- Control panel in the Dark Steel design
- Touch Control
- Smart Slider
- Digital display in white
- Quick heating • Temperature recommendation
- Electronic temperature regulation from 30 °C 250 °C
- Full glass inner door
- Soft-moving door
- Dark Steel metal handle with logo
- Cooking chamber volume 721
- Flat oven walls with oven racks
- Enamelled cooking chamber
- Removable oven door for easy cleaning
- Oven lighting
- Safety switch-off
- Child protection, door lock in pyrolysis mode
- Cooling fan
- Large oven interior with 1-way telescopic extension

- Appliance dimensions:  $59.5 \times 59.5 \times 56.5$  cm
- Installation dimensions:  $60.0 \times 56.0 \times 55.0$  cm
- Panel height: 96 mm







# Ovens

### Built-in oven









- Voltage: 220 240 V
- Total connected load: 3.2 kW

Built-in electric oven with 8 heating types:

- Top/bottom heat
- Bottom heat
- Hot Air Eco
- Hot air
- Hot air grill
- Vario large area grill Vario small area grill
- Defrost function

- Fully retractable control knob
- Digital display
- Electronic clock
- Quick heating
- Temperature recommendation
- Pyrolytic self-cleaning
- Full glass inner door
- Metal handle
- Cooking chamber volume 701
- Flat oven walls with oven racks
- Enamelled cooking chamber
- Removable oven door for easy cleaning
- Oven lighting
- Safety switch-off
- Child protection, door lock in pyrolysis mode
- Cooling fan
- Large oven interior with 1-way telescopic extension

- Appliance dimensions: 59.5 × 59.5 × 57.5 cm
- Installation dimensions:  $59.0 \times 56.0 \times 55.0$  cm
- Panel height: 96 mm

### Built-in oven





- Voltage: 220 240 V
- Total connected load: 3.0 kW

Built-in electric oven with 8 heating types:

- Top/bottom heat
- Hot Air Eco
- Hot air
- Hot air grill
- Vario large area grill Vario small area grill
- Defrost function

- Design, comfort

   Fully retractable control knob
- Digital display
- Electronic clock
- Quick heating
- Temperature recommendationFull glass inner door
- Metal handle
- Cooking chamber volume 701
- Flat oven walls with oven racks
- Enamelled cooking chamberRemovable oven door for easy cleaning
- Oven lighting
- Safety switch-off
- Cooling fan
- Large oven interior with 1-way telescopic extension

- Appliance dimensions:  $59.5 \times 59.5 \times 57.5$  cm
- Installation dimensions: 59.0 × 56.0 × 55.0 cm
- Panel height: 96 mm

### Built-in oven







- Voltage: 220 240 V

Built-in electric oven with 5 heating types:

- Hot Air Grill Grill with fan
- Defrosting
- ECO

- Temperature regulation from 50 °C − 250 °C
- Full glass inner door

- Low window temperature
  Cooking chamber volume 701
  Smooth oven walls with suspended grates
- Metal handle
- Enamelled cooking chamber
- Removable oven door for easy cleaning
  Oven lighting
  Cooling fan

- Control lamp for operation condition

- Appliance dimensions:  $59.5 \times 59.5 \times 57.5$  cm
- Installation dimensions:  $60.0 \times 57.0 \times 56.0$  cm
- Panel height: 120 mm

### **Built-in oven**







- Voltage: 220 240 V
- Total connected load: 2.1 kW

### Built-in electric oven with 4 heating types:

- Top and bottom heat
- ECO

- Design, comfort

   Temperature regulation from 50°C 250°C

   Full glass inner door
- Low window temperature
- Cooking chamber volume 751
- Smooth oven walls with suspended grates
  Metal handle
- Enamelled cooking chamber
- Removable oven door for easy cleaning
- Oven lighting
- Control lamp for operation condition

- Appliance dimensions: 59.5 × 59.5 × 57.5 cm
   Installation dimensions: 60.0 × 57.0 × 56.0 cm
- Panel height: 120 mm









# Ovens

### Built-in oven













- Voltage: 220 240 V
- Total connected load: 2.8 kW

Built-in electric oven with 9 heating types:

- Conventional
- Grill
- Double grill
- Double grill with fan
- Bottom heat
- Conventional with fan
- Hot air
- Defrost
- ECO

- Mechanical control
- Fully retractable control knob
- Temperature regulation from 50 °C 250 °C
- Full glass inner door
- Low window temperature
- Cooking chamber volume 931
- Smooth oven walls with suspended grates
- Metal handle
- Enamelled cooking chamberRemovable oven door for easy cleaning
- Oven lighting
- Cooling fan
- Control lamp for operation condition

- Appliance dimensions: 90.0 × 54.5 × 48.0 cm
- Installation dimensions:  $47.5 47.7 \times 86.0 \times 55.0 56.0$  cm

### Built-in oven









- Voltage: 220 240 V
- Total connected load: 2.8 kW

Built-in electric oven with 9 heating types:

- Conventional
- Grill
- Double grill
- Double grill with fan • Bottom heat
- Conventional with fan
- Hot air
- Defrost • ECO

- Mechanical control with digital timer
- Fully retractable control knob
- Temperature regulation from 50°C 250°C • Full glass inner door
- Low window temperatureCooking chamber volume 931
- Smooth oven walls with suspended grates
- Metal handle
- Enamelled cooking chamberRemovable oven door for easy cleaning
- Oven lighting
- Cooling fan
- Control lamp for operation condition

- Appliance dimensions: 90.0 × 54.5 × 48.0 cm
- Installation dimensions: 47.5 47.7 × 86.0 × 55.0 56.0 cm

### Range Cooker











- Voltage: 220 240 V
- Total connected load: cooktop: 11.1 kW, oven: 2.94 kW

### Gas cooktop

- 5 SABAF burners with power:
   Central: 3.6 kW
   Front left: 3.0 kW
- Rear left: 1.75 kW
- Front right: 1.0 kW Rear right: 1.75 kW

### Preset to natural gas (20 mbar)

- Can be converted to liquid gas (LPG nozzle is included in the package)
- Connection cable 1 m

### Built-in electric oven with 8 heating types:

- Hot air Bottom heat
- Conventional • Convectional with fan
- Grill
- Double grillDouble grill with fan
- Defrost

- Environment, comfort

   Mechanical control with digital timer
- Full glass inner door
- Enamelled cooking chamber
- Cooking chamber volume: 1091
- Smooth oven walls with suspended gratesRemovable oven door for easy cleaning
- Oven lighting

• Appliance dimensions:  $76.9 \times 89.5 \times 60.0 \, \text{cm}$ 









# Blaupunkt compact appliances – a wide variety of functions in the smallest of spaces

Cooking, braising, steaming – not only in large kitchens, but also in the smallest of spaces, Blaupunkt compact appliances offer the full range of functions while still leaving you plenty of space for cutting, seasoning and preparing.

Our space-saving multitasking appliances are real allrounders and a smart addition for unused niches in larger kitchens.



### Smart slider

An intuitive, simple control concept for all appliances – every setting can be perfectly selected with the Smart Slider.



### **Touch Control**

Precise, innovative and very user-friendly: gently touching the Touch Control buttons is enough to select the desired setting.



### **Automatic programmes**

One touch away from the perfect result: our automatic programmes are equipped for nearly every ingredient. Cooking can't get any easier.



### **Combined operation**

True all-rounders – our combination appliances! The little multitasking genius combines an oven function, a microwave and can even steam.



### Steam cooking

Cooking with hot steam is gentle to the food, promises maximum taste and a healthy approach to your cooking.



### Hot air

Optimum heat distribution allows you to achieve perfect baking and roasting results on up to three levels simultaneously. For energy-optimised baking and roasting on just one level, you can select the Hot Air Eco function.





# Compact appliances

### **Combination steam cooker**

### 5C90S 8990GB New



- Voltage: 220 240 V
- Total connected load: 3.0 kW
- Grill output: 2,200 W/hot air output: 1,700 W

Compact oven with 13 heating types:

- Top/bottom heat
- Bottom heat
- Hot Air Eco
- Hot air Circulation
- Circulation grill
- Vario large area grill
- Vario small area grill
- Pizza level
- Defrost function
- Dough process
- Steam cooking from 35 °C 100 °C
- Combined operation

- Control panel in the Dark Steel design
- Touch Control
- Smart Slider
- Digital display in white
- Push & pull water tank
- Temperature sensor
- Quick heating
- Temperature recommendation
- 16 automatic programmes
- Electronic temperature regulation from 30 °C 250 °C
- Full glass inner door
- Dark Steel metal handle with logo
- Cooking chamber volume 501
- Flat oven walls with oven racks
- Enamelled cooking chamber
- Removable oven door for easy cleaning
- LED oven lighting
- Safety switch-off
- Child protection
- Cooling fan

- Appliance dimensions: 45.4 × 59.5 × 56.8 cm
- Installation dimensions:  $45.0 \times 56.0 \times 55.0$  cm
- Panel height: 96 mm

### **Combination steam cooker**



- Voltage: 220 230 V
- Total connected load: 3.3 kW
- Grill output: 1,200 W/hot air output: 1,750 W
- Steam cooker output: 1,500 W

- Heating types: hot air, circulation grill, area grill, microwave, combined operation, steam function
  • 5 output levels: 900 W, 700 W, 450 W, 300 W, 100 W
- Maximum temperature circulation / hot air: 230 °C
- Maximum temperature circulation grill: 180°C
- Maximum temperature steam cooker: 100°C
   Maximum temperature steam cooker/hot air: 230°C

- Control panel made of glass and stainless steel
- 341 stainless steel cooking chamber
  11 water tank volume for steam cooking function
- Metal handle
- Folding door
- Digital display

- All heating types can be used separately and in combination
- User-friendly electronics with touch control
- 10 defrost / cooking programmes with automatic weight
- Cook control 80 automatic programmes
- Child protection

- Appliance dimensions: 45.4 × 59.5 × 52.5 cm
- Installation dimensions:  $45.0 \times 56.0 \times 55.0$  cm
- Panel height: 96 mm

### **Built-in compact microwave oven**







- Voltage: 230 240 V
- Connected load: 2.3 kW
- 1,000 W Microwave
- Grill Power: 1,100 W Hot air Power: 2,300 W

- Built-in appliance for a 60 cm wide tall cupboard
  Heating types: microwave, grill, hot air, combination cooking
- Touch control
- 5 output levels: 1,000 W, 800 W, 500 W, 300 W, 100 W
- 10 automatic programmesDefrost by weight/timeRed LED Digital display
- 341 stainless steel cavity
- 31.5 cm glass turntableChild safety lockPush open door

- Appliance dimensions: 38.8 × 59.5 × 47.0 cm
  Installation dimensions: 38.0 × 56.0 × 55.0 cm

### **Built-in compact microwave oven**









- Voltage: 230 240 V
- Connected load: 2.3 kW
- 1,000 W Microwave
- Grill Power: 1,100 W Hot air Power: 2,300 W

• Built-in microwave, stainless steel

- Heating types:microwave, grill, hot air, combination cooking
- Knob and button control
- 5 output levels: 1,000 W, 800 W, 500 W, 300 W, 100 W


- 10 automatic programmesDefrost by weight/timeWhite LED digital display
- 341 stainless steel cavity
- 31.5 cm glass turntable Child safety lock

- Appliance dimensions: 38.8 × 59.5 × 47.0 cm
- Installation dimensions:  $38.0 \times 56.0 \times 55.0$  cm










### Warming drawer









Warming drawer

- Voltage: 220 240 V
- Total connected load: 0.4 kW

- Temperature regulation in 3 levels: from 30°C 80°C
  20.51 interior volume

20,51 volume push & pull

- Rotary switch on inside

- Black glass front with stainless steel screen
- Opens without handles by push & pull
- Telescopic full extension
- Dish pre-heating
- Food warm-keeping function
- Defrosting of frozen food
- Load capacity 15 kg

- Appliance dimensions: 14.0 × 59.4 × 54.2 cm
- Installation dimensions: 14.0 × 56.0 56.8 × 55.0 cm

- Voltage: 220 240 V
- Total connected load: 0.4 kW

- Oven type, heating type
  Heating by fan heater
  Temperature regulation in 3 levels: from 30°C 80°C
  20.51 interior volume
- Rotary switch on inside

- Black glass front
- Opens without handles by push & pull

- Telescopic full extension
   Anti-slip mat
   Dish pre-heating
   Food warm-keeping function
- Defrosting of frozen food
- Load capacity 15 kg

- Appliance dimensions: 14.0 × 59.4 × 54.2 cm
- Installation dimensions:  $14.0 \times 56.0 56.8 \times 55.0$  cm





# Blaupunkt hobs – heat that makes a point

Not all heat is alike. Sometimes the temperature has to rise rapidly – boosting heat for perfect searing. Other things need time – uniform heat for gentle cooking.



### Smart slider

An intuitive, simple control concept for all appliances – every setting can be perfectly selected with the Smart Slider.



### **Touch Control**

Precise, innovative and very user-friendly: gently touching the Touch Control buttons is enough to select the desired setting.



### Induction

Immediately hot, immediately cold, and nothing gets burnt. The base of the pan is directly heated by the induction coil. The heat is only produced where it is needed. This means short heat-up times, more safety and much less energy consumption.



### **Combi induction**

Two induction cooking zones can be combined together to create one single cooking zone, thereby allowing the use of very large pots and pans. Of course, the two large cooking zones can also be used separately.



### **Boost function**

No long heat-up times: the right cooking temperature is reached in seconds with the boost function.



### **Multi Control**

The extractor fan hood and hob are intelligently linked. The extractor fan hood can be controlled separately using the hob control panel and automatically adjusts the fan power to the heat generated. The colour temperature and light intensity are individually controlled via the intelligent light system.





# Hobs

### Stand-alone hob, combi induction

5|| 94291 New

















### PLENTY OF SPACE

from the open-air barbecue season.

Large area for preparing large quantities

FLEXIBILITY IN ALL AREAS Diverse possibilities – vegetables,

meat, fish and much more

**HEAT TO PERFECTION** 

burning and rapid drying

The temperature can be set and

maintained exactly, thus preventing

It's every barbecue fan's dream: It may be raining, snowing or stormy outside – he can still indulge his passion inside. With the cast iron grill plate or the new

cast iron Teppanyaki plate, steaks, fish and vegetables get that familiar aroma



### LOW FAT – GREAT TASTE

Healthy preparation – the optimised surface allows excess oil to drain off and requires little cooking fat



### UNIFORMITY



Constant heat even with large quantities of food

**EASY TO CLEAN** The smooth surface allows easy and quick cleaning after use

- Voltage: 220 240 V
- Total connected load: 7.4 kW
- 5 induction cooking zones with booster:
- 2 cooking zones, combi induction
- $\emptyset$  20.0 × 21.0 cm, 2.3 kW (3.0 kW)
- 2 cooking zones, combi induction Ø 20.0 × 21.0 cm, 2.3 kW (3.0 kW)
- 1 cooking zone Ø 21.5 cm, 2.3 kW (3.0 kW)

- Frameless
- Multi Control
- Smart Slider
- 2× combi induction
- Flexible linking Any two cooking zones can be combined into one cooking zone
- Boost function for all induction cooking zones
- Grill function
- Electronic control in 10 power levels
- Digital display of cooking levels in white
- Residual heat display for each cooking zone
- Pot detectionChild protection
- Timer simultaneously adjustable for each cooking zone
- Countdown function
- Quick start function
- Recall function Repeat the last settingsAutomatic safety switch-off
- Overflow detection
- Power management
- Flush-mounted installation possible
- Quick assembly system

- Appliance dimensions:  $5.2 \times 88.0 \times 52.0$  cm
- Installation dimensions: 5.2 × 81.0 × 49.0 cm




Cast iron grill plate Cast iron Teppanyaki plate 5Z 99GP01

# Hobs

### Stand-alone hob, induction

### 5IE 84252 New













- Voltage: 220 240 V
- Total connected load: 7.4 kW
- 4 induction cooking zones with booster:
- 2 cooking zones Ø 17.5 cm, 1.4 kW (2.1 kW)
- 2 cooking zones Ø 21.5 cm, 2.3 kW (3.0 kW)

### Design, comfort • Frameless

- Multi Control • Smart Slider
- Touch Control
- Boost function for all induction cooking zones
- Electronic control in 10 power levels
- Digital display of cooking levels
- Residual heat display for each cooking zone
- Pot detection
- Child protection
- Timer simultaneously adjustable for each cooking zone
- Countdown function
- Quick start function
- Recall function Repeat the last settings
- Automatic safety switch-off
- Overflow detection
- Power management
- Flush-mounted installation possible
- Quick assembly system

- Appliance dimensions:  $5.2 \times 78.0 \times 52.0$  cm
- Installation dimensions: 5.2 × 75.0 × 49.0 cm

### Stand-alone hob, induction

### 5|E 64252 New

















- Voltage: 220 240 V
- Total connected load: 7.4 kW
- 4 induction cooking zones with booster:
   1 cooking zone Ø 15.5 cm, 1.4 kW (2.1 kW)
- 1 cooking zone Ø 15.5 cm, 1.4 kW (1.85 kW)
- 2 cooking zones Ø 21.5 cm, 2.3 kW (3.0 kW)

- Frameless
- Multi Control
- Smart Slider
- Boost function for all induction cooking zones
- Electronic control in 10 power levels
- Digital display of cooking levels
- Residual heat display for each cooking zone
- Pot detection
- Child protection
- Timer simultaneously adjustable for each cooking zone
- Countdown function
- Recall function Repeat the last settings
- Automatic safety switch-off
- Overflow detection
- Power managementFlush-mounted installation possible
- Quick assembly system

- Appliance dimensions: 5.2 × 59.0 × 52.0 cm
- Installation dimensions: 5.2 × 56.0 × 49.0 cm







# Hobs

### Stand-alone hob

5RG 74351 New

















- Voltage: 220 240 V
- Total connected load: 7.0 kW
- 4 high-speed cooking zones:
- 1 cooking zone Ø 14.5/22.0 cm, 1.0 kW (2.2 kW) double ring zone
- 1 cooking zone Ø 18.0/27.5 cm, 1.5 kW (2.4 kW) casserole zone
- 2 cooking zones Ø 15.5 cm, 1.2 kW

- Frameless
- Touch Control
- Sensor button for zone extension
- Electronic control in 10 power levels • Digital display of cooking levels
- Residual heat display for each cooking zone
- Child lock
- Timer simultaneously adjustable for each cooking zone
- Automatic safety switch-off
- Overflow detection
- Flush-mounted installation possible
- Quick assembly system

- Appliance dimensions:  $5.7 \times 78.0 \times 52.0$  cm
- Installation dimensions:  $5.7 \times 75.0 \times 49.0$  cm

### Stand-alone hob

5RG 64361 New













- Voltage: 220 240 V
- Total connected load: 7.0 kW
- 4 high-speed cooking zones:
- 1 cooking zone Ø 14.5/22.0 cm, 1.0 kW (2.2 kW)
- double ring zone 1 cooking zone Ø 18.0/27.5 cm, 1.5 kW (2.4 kW) casserole zone
- 2 cooking zones Ø 15.5 cm, 1.2 kW

- Frameless
- Touch Control
- Sensor button for zone extension
- Electronic control in 10 power levels
- Digital display of cooking levels
- Residual heat display for each cooking zone
- Child lock
- Timer simultaneously adjustable for each cooking zone
- Automatic safety switch-off
   Overflow detection
- Flush-mounted installation possible
- Quick assembly system

- Appliance dimensions:  $5.7 \times 59.0 \times 52.0$  cm
- Installation dimensions:  $5.7 \times 56.0 \times 49.0$  cm

### Stand-alone hob

5RE 64361 New











- Voltage: 220 240 V
- Total connected load: 6.0 kW
- 4 high-speed cooking zones:
- 2 cooking zones Ø 15.5 cm, 1.2 kW 2 cooking zones Ø 19.0 cm, 1.8 kW

- Electronic control in 10 power levels
- Digital display of cooking levels
- Residual heat display for each cooking zone
- Child lock
- Automatic safety switch-off
   Overflow detection
- Flush-mounted installation possible
- Quick assembly system

- Appliance dimensions: 5.7 × 59.0 × 52.0 cm
- Installation dimensions: 5.7 × 56.0 × 49.0 cm

### Stand-alone hob

5RZ 34411 New











- Voltage: 220 240 V
- Total connected load: 3.0 kW
- 2 high-speed cooking zones:
- 1 cooking zone Ø 14.5 cm, 1.2 kW
  1 cooking zone Ø 18.0 cm, 1.8 kW

- Frameless
- Touch Control
- Electronic control in 9 power levels
- Digital display of cooking levels
- Residual heat display for each cooking zone
- Child lock
- Automatic safety switch-off
- Overflow detection
- Flush-mounted installation possible
- Quick assembly system

- Appliance dimensions:  $5.7 \times 29.0 \times 52.0 \, \text{cm}$
- Installation dimensions: 5.7 × 27.0 × 49.0 cm









# Heat

# Blaupunkt gas hobs – heat in its most original form

Change the temperature at lightning speed – cooking on an open flame is direct, emotional and, thanks to the latest technology, completely safe. A Blaupunkt gas hob is an eye-catcher in the kitchen and delivers a truly professional cooking experience.



# Gas hobs

### 5GB 62191AU New

460▶



- Connected load, gas: 8.1 kW Burner with 4 cooking areas:
- Front left: Triple burner 3.6 kW
- Back left: Standard burner 1.75 kW
- Rear right: Standard burner 1.75 kW
- Front right: Economy burner 1 kW

- Black glass, hardened
- Front control knob
- Electrical spoke spark ignition controllable with one hand
- Protection against unintentional escape of gas (thermoelectric safety pilot)
- Cast iron pot carrier
- Preset to natural gas (20 mbar)
- Convertible to liquid gas
   (LPG nozzle is included in the package)
- Connection cable 1 m

- Appliance dimensions:  $9.0 \times 60.0 \times 51.5$  cm
- Installation dimensions:  $4.5 \times 56.0 \times 49.0$  cm

### 5GB 72290AU New



**√75**▶

- Connected load, gas: 11.1 kW
- Burner with 5 cooking areas:
   Front left: Economy burner 1 kW
- Back left: Rapid burner 3 kW
- Mid: wok burner:3.6 kW
- Rear right: Standard burner 1.75 kW
  Front right: Standard burner 1.75 kW

- Black glass, hardened
- Electrical spoke spark ignition controllable with one hand
  Protection against unintentional escape of gas
- (thermoelectric safety pilot)
- Cast iron pot carrier
- Preset to natural gas (20 mbar)Convertible to liquid gas
- (LPG nozzle is included in the package)
- Connection cable 1 m

- Dimensions H × W × D

   Appliance dimensions: 9.0 × 75.0 × 52.0 cm
- Installation dimensions:  $4.5 \times 56.0 \times 49.0$  cm

### 5GB 61151AU New

460▶




- Connected load, gas: 8.1 kW
- Burner with 4 cooking areas:
  Front left: Triple burner 3.6 kW
  Back left: Standard burner 1.75 kW
- Rear right: Standard burner 1.75 kW
- Front right: Economy burner 1 kW

- Stainless steel

- Electrical spoke spark ignition controllable with one hand
   Protection against unintentional escape of gas (thermoelectric safety pilot)
- Cast iron pot carrier
- Preset to natural gas (20 mbar)
- Convertible to liquid gas
   (LPG nozzle is included in the package)
- Connection cable 1 m

- Appliance dimensions: 9.0 × 59.0 × 51.0 cm
   Installation dimensions: 4.5 × 56.0 × 49.0 cm

### Gas hob



490▶

- Connected load, gas: 11.1 kW Burner with 5 cooking areas:
  • Front left: Economy burner 1 kW
- Back left: Rapid burner 3 kW
- Mid: wok burner: 3.6 kW
- Rear right: Standard burner 1.75 kW
  Front right: Standard burner 1.75 kW

- Stainless steel
- Electrical spoke spark ignition controllable with one hand
- Protection against unintentional escape of gas (thermoelectric safety pilot)
- Cast iron pot carrier
- Preset to natural gas (20 mbar)
- Can be converted to liquid gas (LPG nozzle is included in the package)
- Connection cable 1 m

- Appliance dimensions:  $9.0 \times 86,0 \times 51.0$  cm
- Installation dimensions: 4.5 × 81.5 × 49.0 cm









# Heat

# ANII





# Blaupunkt hob with integrated extractor – remove the fumes right where they arise

The modern extractor solution offers one thing above all – more freedom: A clear view, as the fumes are extracted directly where they arise. Odourless cooking and more freedom in kitchen planning.

High-quality filter systems allow nothing but fresh air to be produced, while still being powerful and noise-free. The perfect combination of heat and air in a single appliance.



### **Smart Slider**

An intuitive, simple control concept for all appliances – every setting can be perfectly selected with the Smart Slider.



### **Touch Control**

Precise, innovative and very user-friendly: gently touching the Touch Control buttons is enough to select the desired setting.



### Induction

Immediately hot, immediately cold, and nothing gets burnt. The base of the pan is directly heated by the induction coil. The heat is only produced where it is needed. This means short heat-up times, more safety and much less energy consumption.



### Combi induction

Two induction cooking zones can be combined together to create one single cooking zone, thereby allowing the use of very large pots and pans. Of course, the two large cooking zones can also be used separately.

# Hob with extractor fan

# Perfectly planned – Hob with an extractor fan

Perfect integration in the kitchen cabinet makes integrated design and maximum functionality possible in the first place. Thanks to the slim and space-efficient design, the appliances allow a greater use of your cabinet and drawer spaces.



### **SHORTER DISTANCE - MORE EFFI-CIENT EXTRACTION – FRESHER AIR**

The downdraft extractor ensures that cooking fumes do not even escape to the room and are instead filtered directly.



### **BETTER POSITIONING -ENJOYABLE COOKING**

The intelligent fusion of a hob and extractor fan saves you from an unfavourable eye-level appliance position. Thanks to the direct downdraft extraction of the fumes, you keep a clear view.



### FEWER APPLIANCES -**PLANNING WITHOUT LIMITS**

The absence of the additional appliance at head height opens up new possibilities in kitchen planning. Positioning the hob in the centre of the room or directly in front of the window allows you a clear view: no more limits stand in your way.



### **EASIER TO ACCESS -EASIER TO CLEAN**

The filter technology ensures excellent absorption of moisture. To clean, you can access the filters easily and practically from above, rendering a tedious disassembly unnecessary.



### **EFFICIENT TECHNOLOGY -MAXIMIZED PERFORMANCE**

Optimized extraction paths, powerful motors and a perfectly balanced flow rate ensure maximum performance.



### **RELAXING COOKING EXPERIENCE**

Installation at base height shifts the sound field from the eye level downwards. Especially quiet motors give you additional peace and quiet.



### **QUALITY FROM SELECTION TO WORKMANSHIP**

Functionality and longevity are the result of the use of high-quality materials and precise workmanship.



Here you can find all information about our hob fans.

### Stand-alone hob, induction with integrated extractor fan



- Voltage: 220 240 V

- 4 cooking zones Ø 22 cm, 2.1 kW (3.7 kW)

- Boost function for all induction cooking zones
- Electronic control in 10 power levels
- Main switch for hob and extractor fan
- Toggle function with fixed temperatures (40°C, 70°C und 98°C)
- Cooking Chef Mode, Pause and Recall
- Residual heat display
- Pot detectionChild lock

- Countdown function • 2× bridging function
- Flush-mounted installation possible

- Appliance dimensions:  $82.7 98.2 \times 90 \times 53$  cm
- Installation dimensions: 5.8 × 86.2 × 49.5 cm

- Air outlet/exhaust air duct to the left
- It is not possible to plan in dishwashers, underframe coolers, base drawers, etc. in the exhaust air routing area
- For the circulation variant, it is not possible to plan in dishwashers, underframe coolers, base drawers, etc. directly on the left side
- Min. cabinet width 900 mm
- Worktop depth min. 600 mm (correspondingly deeper for the planning of recess panelling)
- Base height min. 100 mm











- Voltage: 220 240 V
- Total connected load: 165 W
- Average power consumption: 30.8 kWh/year Noise min./max. normal level/intensive level:
- min 45 dB (A) max. 65 dB (A) max. 70 dB (A)
- Fan output max. normal level/intensive level\*: In extraction mode 580 m<sup>3</sup>/h/730 m<sup>3</sup>/h In circulation mode 45 m<sup>3</sup>/h/560 m<sup>3</sup>/h

- Electronic opening of the extractor fan
- Suitable for installation in a kitchenette or kitchen island
- Optional extraction or circulation mode (for circulation mode a carbon filter is required)
- 6-level fan output controllable via Touch Control with 7-segment LED display
- 5 power levels + 1 intensive level
- Intensive level with automatic reset for extraction mode
- Automatic three-level blower overrun of 5/10 and
- Metallic grease filter and carbon filter saturation indicator via LED warning light
- For the cleaning/emptying of metallic filters and water collection vessels, the appliance automatically blocks after 40 hours of operation
- Automatic overrun for circulation mode
- Water collection tank: 0.75 litre capacity
- Powerful and quiet blower • Metallic grease filter, dishwasher-safe




\* According to EU Regulation no. 65/2014/fan power according to

# Multi control

# Blaupunkt Multi Control –

a unique connection

Here everything comes together that belongs together: Blaupunkt hobs with Multi Control of form a unique combination – together with the Multi Control extractor fan hoods. These can be easily controlled using the hob operating panel, and they automatically adjust their output in line with the heat generation of the hob. The cable-free Multi Control sensor promises a long-lasting technical standard and intuitive operation.







# Extractor fan hoods

5DD 72555AU New

New design Low installation depth Improved energy efficiency





- Voltage: 220 240 V
- Total connected load: 150.4W
- Average power consumption: 38.3 kWh/year\*
- Fan efficiency class: A\*
- Light efficiency class: B\*
- Grease filter efficiency class: E\*
- Noise min./max. Normal level: 40/65 dB\*
- Fan output max. Normal level / Intensive level\*:
- In extraction mode 490 m<sup>3</sup>/h/700 m<sup>3</sup>/h
- In circulation mode 300 m<sup>3</sup>/h/400 m<sup>3</sup>/h

- Stainless steel
- For ceiling installation above kitchen islands
- Multi Control
- Optional extraction or circulation mode (carbon filter required for circulation mode)
- Electronic control
- 4-level fan power (3 power levels + 1 intensive level) controllable through Multi Control
- Intensive levels with automatic reset
- Filter saturation display
- Powerful and quiet blower
- Uniform, bright lighting with 2 × 2.7 W LED modules
- Optional extendible Multi Control function: LED light with adjustable brightness and colour temperature
- Illuminance: 111 Lux
- Colour temperature: 4,000 K preset
- Metal grease filter, dishwasher-safe

• Appliance dimensions: max. 19.2 × 90.0 × 49.9 cm

### Wall hood





- Voltage: 220 240 V
- Total connected load: 225.4 W
- Average power consumption: 44 kWh/year\*
- Noise min./max. normal level: 48/58 dB\*
- In extraction mode 560 m<sup>3</sup>/h/632 m<sup>3</sup>/h
- In circulation mode 394 m<sup>3</sup>/h/445 m<sup>3</sup>/h

- For wall installation above cooking zones
- Multi Control
- Optional extraction or circulation mode (for circulation mode a carbon filter is required)
- Flectronic control
- 4-level fan output (3 power levels + 1 intensive level) controllable via Multi Control
- Intensive levels with automatic reset
- Powerful and quiet blower
- Uniform, bright lighting with 2 × 2.7 W LED modules
- Optional extendible Multi Control function: LED light with adjustable brightness and colour temperature
- Heat sensor for automatic mode
- Colour temperature 4,000 K preset
- Metallic grease filter, dishwasher-safe
- Incl. exhaust air shaft

- Appliance dimensions, extraction:  $64.0 - 106.0 \times 90.0 \times 48.0 \,\mathrm{cm}$
- Appliance dimensions, circulation:





- Voltage: 220 240 V
- Total connected load: 135 W
- Average power consumption: 72.5 kWh/year\*

- Fan efficiency class: E\*
  Light efficiency class: A\*
  Grease filter efficiency class: C\*
  Noise min./max. Normal level: 53/64 dB\*
- Fan output max. Normal level:
- In extraction mode max. 380 m³/h
   In circulation mode max. 235 m³/h

- Stainless steel
- For wall installation above cooking zones
  Optional extraction or circulation mode (carbon filter required for circulation mode)
- 3-level fan power controllable via push buttons
- Uniform, bright lighting with 2 × 5 W LED lamps
   Illuminance: 900 Lux
- Colour temperature: 3,000 K
- Metal grease filter, dishwasher-safe
- Incl. exhaust air shaft

- Appliance dimensions, extraction: 66.0 - 101.5,  $\times 90.0 \times 47.0$  cm
- Appliance dimensions, circulation:  $79.0 - 101.5, \times 90.0 \times 47.0 \,\mathrm{cm}$

### Wall hood





- Voltage: 220 240 V
- Total connected load: 135 W
- Average power consumption: 72.5 kWh/year\*
- Fan efficiency class: E\*
- Grease filter efficiency class: C\*
- Noise min./max. Normal level: 53/64dB\*

Fan output max. Normal level:

- In extraction mode max. 380 m³/h
- In circulation mode max. 235 m<sup>3</sup>/h

- Stainless steel
- For wall installation above cooking zones
- Optional extraction or circulation mode (carbon filter required for circulation mode)
- 3-level fan power controllable via push buttons
- Uniform, bright lighting with  $2 \times 5$  W LED lamps
- Illuminance: 900 Lux
- Colour temperature: 3,000 K
- Metal grease filter, dishwasher-safe
- Incl. exhaust air shaft

- Appliance dimensions, extraction:  $66.0 - 101.5 \times 60.0 \times 47.0 \,\mathrm{cm}$
- Appliance dimensions, circulation:  $79.0 - 101.5 \times 60.0 \times 47.0 \,\text{cm}$









\* According to EU Regupower according to

# Extractor fan hoods

# Extractor fan hoods



- Voltage: 220 240 V
- Total connected load: 118 W
- Average power consumption: 38.6 kWh/year\*
- Noise min./max. normal level: 54/67 dB\*
- In extraction mode max. 340 m<sup>3</sup>/h
- In circulation mode max. 120 m<sup>3</sup>/h

- Optional extraction or circulation mode
- (activated carbon filter required for circulation mode)
- For wall cabinet 60 cm
- Telescopic extension without panel
- Panel from original light strip from kitchen furniture manufacturer
- 3-level fan output controllable via slide switch
- Automatic switch-on and switch-off by pressing the moving filter surface
- Uniform, bright lighting with 2 × 4 W LED lamps
- Illuminance: 100 Lux
- Colour temperature 3,000 K
- Metallic grease filter, dishwasher-safe

• Appliance dimensions: 19.6 × 59.8 × 26.0 cm



- Voltage: 220 240 V
- Total connected load: 118W

- Average power consumption: 38.6 kWh/year\*
   Noise min./max. normal level: 54/67 dB\*
- In extraction mode max. 340 m<sup>3</sup>/h
- In circulation mode max. 120 m<sup>3</sup>/h

- Optional extraction or circulation mode (activated carbon filter required for circulation mode)
- For wall cabinet 90 cm
- Telescopic extension without panel
   Panel from original light strip from kitchen furniture manufacturer
- 3-level fan output controllable via slide switch
- Automatic switch-on and switch-off by pressing the
- Uniform, bright lighting with 2×4W LED lamps
- Illuminance: 100 Lux
- Colour temperature 3,000 K
- Metallic grease filter, dishwasher-safe

• Appliance dimensions: 19.8 × 89.8 × 28.0 cm



- Total connected load: 254 W
- Average power consumption: 96.1 kWh/year\*

- Fan efficiency class: A\*
  Light efficiency class: A\*
  Grease filter efficiency class: C\*
- Noise min./max. Normal level: 57/71 dB\*
- Fan output max. Normal level/Intensive level\*:
- In extraction mode 600 m³/h/680 m³/h
   In circulation mode 290 m³/h/340 m³/h

- Fan module with white glass
- Optional extraction or circulation mode (carbon filter required for circulation mode)
- Soft push buttons (3 power levels + 1 intensive level)
- Intensive levels with automatic reset
- High, fine-tunable fan power through electronic control
- Edge suction
   Uniform, bright lighting with 2 × 1 W LED lamps
- Illuminance: 200 Lux
- Colour temperature: 3,000 KMetal grease filter, dishwasher-safe

• 5Z 9100X1: Activated carbon filter

- Appliance dimensions, extraction: 33.0 × 52.0 × 30.0 cm
- Appliance dimensions, circulation:

### Fan module





- Voltage: 220 240 V
- Total connected load: 254 W
- Average power consumption: 96.1 kWh/year\*
- Noise min./max. normal level: 57/71 dB\*
- In extraction mode 600 m<sup>3</sup>/h/680 m<sup>3</sup>/h

- Fan module with white glass
- Optional extraction or circulation mode (starter set required for circulation mode)
- Soft push buttons (3 power levels + 1 intensive level)
- Intensive levels with automatic reset
- High, fine-tunable fan output via electronic control • Edge suction
- Uniform, bright lighting with 2 × 1 W LED lamps
- Illuminance: 200 Lux
- Colour temperature 3,000 K • Metallic grease filter, dishwasher-safe

- Appliance dimensions, extraction:
- $33.0 \times 86.0 \times 30.0 \,\text{cm}$
- Appliance dimensions, circulation: 33.0 × 86.0 × 30.0 cm









\* According to EU Regupower according to

# Extractor fan hoods





- Voltage: 220 240 V
- Total connected load: 118 W
- Average power consumption: 44.7 kWh/year\*
- Noise min./max. normal level: 54/70 dB (A)\*

Fan output max. normal level/intensive level\*:

- In extraction mode max. 390 m<sup>3</sup>/h
- In circulation mode max. 120 m<sup>3</sup>/h

- Optional extraction or circulation mode (starter set required for circulation mode)
- For wall cabinet 60 cm
- Fan power 3-level adjustable by speed sliding switch
- Powerful and quiet blower
- Even, bright illumination with 2×4W LED lamps
- Illuminance: 100 Lux
- Color temperature: 3,000 K
- Metallic grease filter, dishwasher-safe

• Appliance dimensions:  $21.4 \times 52.2 \times 28.6$  cm

### Fan module





- Voltage: 220 240 V
- Total connected load: 118W

- Average power consumption: 44.7 kWh/year\*
   Noise min./max. normal level: 54/70 dB\*

- In extraction mode max. 390 m<sup>3</sup>/h
- In circulation mode max. 120 m<sup>3</sup>/h

- Optional extraction or circulation mode
- (starter set required for circulation mode)
- For wall cabinet 90 cm
- Fan power 3-level adjustable by speed sliding switch
  Powerful and quiet blower
  Even, bright illumination with 2×4W LED lamps

- Illuminance: 100 Lux
- Colour temperature: 3,000 K
- Metallic grease filter, dishwasher-safe (aluminium)

• Appliance dimensions: 21.4 × 70.2 × 28.6 cm

### Fan module





- Voltage: 220 240 V
- Total connected load: 118 W
- Average power consumption: 44.7 kWh/year\*
   Noise min./max. normal level: 54/70 dB (A)\*
   Fan output max. normal level/intensive level\*:
   In extraction mode max. 390 m³/h

- In circulation mode max. 12 m<sup>3</sup>/h

- Optional extraction or circulation mode (starter set required for circulation mode)
- For wall cabinet 60 cm
- Fan power 3-level adjustable by speed sliding switch
  Powerful and quiet blower
  Even, bright illumination with 2×4W LED lamps

- Illuminance: 100 Lux
- Color temperature: 3,000 K
- Metallic grease filter, dishwasher-safe (aluminium)

• Appliance dimensions: 21.4 × 52.2 × 28.6 cm

### Fan module





- Voltage: 220 240 V
- Total connected load: 118 W
- Average power consumption: 44.7 kWh/year\*
- Noise min./max. normal level: 54/70 dB\*

Fan output max. normal level/intensive level\*:

- In extraction mode max. 390 m<sup>3</sup>/h
- In circulation mode max. 120 m<sup>3</sup>/h

- Optional extraction or circulation mode (starter set required for circulation mode)
- For wall cabinet 90 cm
- Fan power 3-level adjustable by speed sliding switch
  Powerful and quiet blower
  Even, bright illumination with 2×4W LED lamps

- Illuminance: 100 Lux
- Colour temperature: 3,000 K
- Metallic grease filter, dishwasher-safe (aluminium)

• Appliance dimensions: 21.4 × 70.2 × 28.6 cm









# Water

# PLAUFURIT DE LA PRINCIPA DEL PRINCIPA DEL PRINCIPA DE LA PRINCIPA DEL PRINCIPA DEL PRINCIPA DEL PRINCIPA DEL PRINCIPA DE LA PRINCIPA DE LA PRINCIPA DE LA PRINCIPA DE LA PRINCIPA DEL PRINCIPA DEL PRINCIPA DE LA PRINCIPA DEL P

# Blaupunkt dishwashers – the washing-up is part of the fun

First the pleasure, then the work? Blaupunkt dishwashers do the work on your behalf to ensure that the pleasure continues past the meal. Various installation heights and widths And variable storage space – the Blaupunkt programme offers the perfect aide for every space requirement.



### Aquastop

A lifelong guarantee against water damage. The Aquastop safety system prevents all types of water damage – whether to the supply hose or through a leak in the appliance.



### Extra quiet

More durable, efficient and particularly quieter motor.



### Vario basket

The upper basket is height-adjustable and may be equipped with up to two racks depending on the model. The lower basket has two folding spine rows.



### Digital display

A digital display gives you a good overview of the selected programme and the cycle time.

Digital display

# Dishwashers

Built-in dishwasher, semi integrated









- Energy efficiency class: 3 star
- Water consumption class: 4.5 star
- Capacity: 12 standard place settings
- Energy/water<sup>1)</sup>: 199 kWh/2,940 l
- Energy/water<sup>2)</sup>: 0.71 kWh/10.51
- Noise: 49 dB (A) re 1 pW
- Connected load: 220 240 V

- 6 programs: Intensive, Heavy, Eco, Glass, 90 min., Rapid
- Type of control: Electronic Control
- Type of display: light
  Power of heat element (230 V): 1,800 W
- Timer pre-setting 3h/6h/9h
- Push button functions: On/Off Button, Program Button, Delay Button, Half load, start/pause
- Functions of Indicator: Rinse Aid, end of the program, Delay time, Half load functions, program, on / off
- Type of heating element: Hidden
- Filter type: Main filter / Coarse filter / Fine filter
- Filter material: Plastic + stainless steel
- Tub material: Stainless steel
- Aquastop
- Cutlery basket in lower basket

- Appliance dimensions: 81.5 × 59.8 × 57.0 cm
- Recess dimensions:  $81.5 \times 59.8 \times 57.0 \, \text{cm}$
- for 280 standard cleaning cycles with cold water filling (for energy sumption by operating modes with low power
- washing cycle with cold water filling (for energy consumption by operating modes with low power consumption). with energy/water ing on the type of use of the machine.

### Built-in dishwasher, fully integrated













- Energy efficiency class: 3 star
- Water consumption class: 4.5 starCapacity: 12 standard place settings
- Energy/water1): 199 kWh/2,940 l
- Energy/water<sup>2)</sup>: 0.71 kWh/10.51
- Noise: 49 dB (A) re 1 pW
- Voltage: 220 240 V

- 7 programs: Intensive, Eco, Heavy, Glass, 90 min., Rapid,
- Type of control: Electronic Control
- Type of display: LED
- Power of heat element (230 V): 1,800 W
- Timer pre-setting 00 24 h
- Push button functions:
   On / Off Button, Program Button, Delay Button, Half load
- Functions of Indicator: Rinse Aid, end of the program,
- Delay time, Half load functions, program
- Type of heating element: HiddenFilter type: Main filter/Coarse filter/Fine filter
- Filter material: Plastic + stainless steel
- Tub material: Stainless steel
- Aquastop
- Cutlery basket in lower basket

- Appliance dimensions:  $81.5 \times 59.8 \times 55.0$  cm
- Built-in dimensions:  $81.5 \times 59.8 \times 55.0$  cm

### Free-standing dishwasher













- Energy efficiency class: 3.5 star
- Water consumption class: 4.5 star
   Capacity: 14 standard place settings
   Energy/water<sup>1)</sup>: 205 kWh/3,5561
- Energy/water<sup>2)</sup>: 0.73 kWh/12.71
- Noise: 47 dB (A)Connected load: 220 240 V

- 6 programs: Intensive, Heavy, Eco, Glass, 1 hour, Rapid
- Type of display: LED
  Power of heat element (230 V): 1,800 W
  Timer pre-setting 24 h
- Push button functions: On/Off Button, Program Button,
- Pelay Button, Half load, start/pause
  Functions of Indicator: Rinse Aid, end of the program,
  Delay time, Half load functions, program, on/off
  Type of heating element: Hidden
- Filter type: Main filter/Coarse filter/Fine filter
- Filter material: Plastic + stainless steel
  Tub material: Stainless steel
- Aquastop
- Cutlery drawer

Dimensions H × W × D

• Appliance dimensions: 84.5 × 60.0 × 59.8 cm












Adapt your use and increase the functionality of your appliance with our selection of additional accessories.

Visit us and find out more ...



# Special accessories for ovens



Multi-use wire shelf

5Z 10CR10X0

Compatible with

5B10N 0240AU 5B20N 0290AU




Universal pan

5Z 36BA50

Compatible with

5B36P 0250AU 5B20N 0290AU



Multi-use wire shelf

5Z 36CR10X0

Compatible with

5B36P 0250AU



**Enamelled baking tray** 

5Z 50CB10E0

Compatible with

5B50P 8590GB 5B50N 8590GB



Multi-use wire shelf

5Z 50CR10X0


Compatible with 5B50P 8590GB



Universal pan

5Z 94CB10E0

Compatible with



Multi-use wire shelf

5Z 94CR10X0


Compatible with 5BC 94190AU



Universal pan

5Z 91CB10E0

Compatible with



Multi-use wire shelf

5Z 91CR10X0


Compatible with



Telescopic extension rail

5Z 50CU10E0

Compatible with



Telescopic extension rail

5Z 36VC50

Compatible with 5B36P 0250AU



Steamer insert (stainless steel)

5Z 94LB50

Compatible with



Steamer insert (stainless steel)

5Z 50CS10E0

Compatible with

5C90S 8990GB



Temperature probe

5Z 50TE10E1

Compatible with

# Special accessories for hobs



Griddle

5Z 99GP01

Compatible with

Teppan Yaki plate

5Z 99TP01 EG 13942

Compatible with

# Accessories for hobs with integrated extraction

Wall box with stainless steel external vent

FK 130 plastic

Compatible with

Base ventilation grille

FK 150 plastic

Compatible with

Connector 15° curve - horizontal -

Compatible with

Coupling

Compatible with

Connector 90° elbow

- horizontal -

Compatible with

Connector 90° elbow

– vertical –

Compatible with

5IX 99290AU



Flat duct

FK 100 plastic

Compatible with



Kit for right air outlet

5Z 9104X1

Compatible with



**Activated carbon filter** 

5Z 9105X1


Set of 2 activated carbon filters

5Z 9009LF1

Compatible with

Compatible with

# Special accessories for extractor fan hoods




Stainless steel metallic grease filter

5Z 9203X1

Compatible with


5DB 69253AU



Activated carbon filter

5Z 9102X1

Compatible with 5DB 69253AU



Metal handle

5Z 5750N0

Compatible with



**Activated carbon filter** 

5Z 9121X1

Compatible with 5DA 17151AU



**Activated carbon filter** 

5Z 9100X1

Compatible with 5DW 66750AU

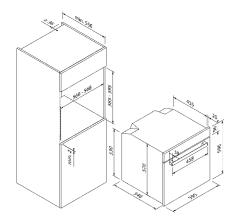


Long-life activated carbon filter

5Z 9135X1

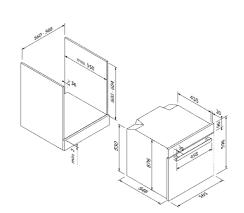
Compatible with





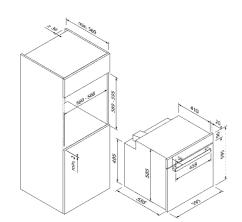
Suitable for oven TU

5B50P 8590GB 5B50N 8590GB



Suitable for oven BU

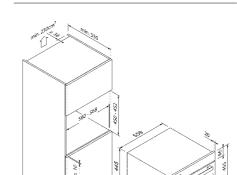
5B50P 8590GB 5B50N 8590GB



Suitable for oven TU

5B36P 0250AU 5B36N 0250AU

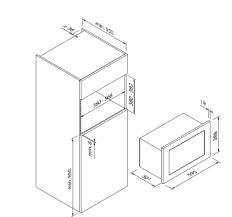
# Compact appliances



Suitable for compact appliance

5KD 94150GB

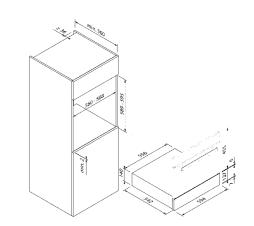
Microwaves



Suitable for microwave TU

5MA 27500AU 5MG 17190AU

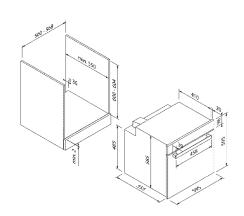
Warming drawer



Suitable for warming drawer

5WS 16401 5WS 16400

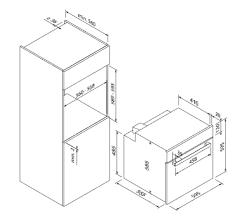
Hobs



Suitable for oven BU

5B36P 0250AU

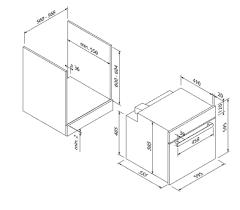
5B36N 0250AU



Suitable for oven TU

5B20N 0290AU

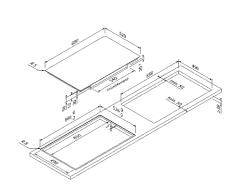
5B10N 0240AU



Suitable for oven BU

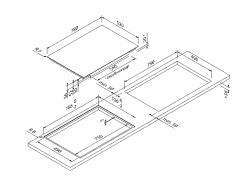
5B20N 0290AU

5B10N 0240AU



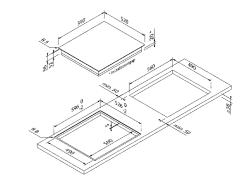
Suitable for hob | induction, stand-alone

5II 94291



Suitable for hob | induction, stand-alone

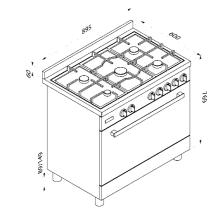
5IE 84252



Suitable for hob | induction, stand-alone

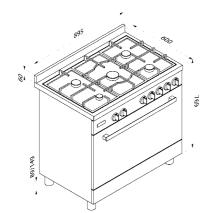
5IE 64252

# Range Cooker



5BC 94190AU 5BC 93190AU

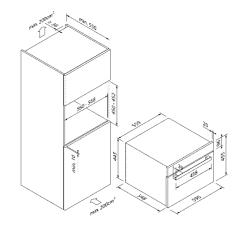
Suitable for oven TU



Suitable for range cooker | free-standing

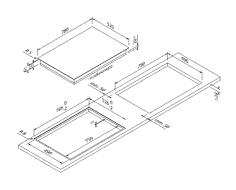
5RC 91490AU

# Compact appliances



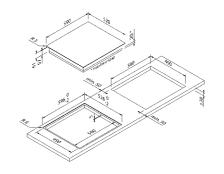
Suitable for compact appliance

5C90S 8990GB



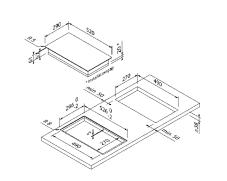
Suitable for hob | stand-alone

5RG 74351



Suitable for hob | stand-alone

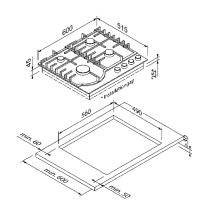
5RG 64361 5RE 64361



Suitable for hob | stand-alone

5RZ 34411

# Gas hobs

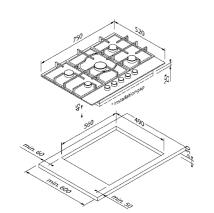


Suitable for gas hob

Suitable for gas hob

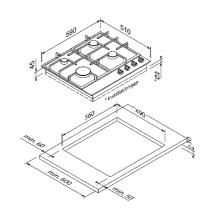
5GB 91250AU

5GB 62191AU



Suitable for gas hob

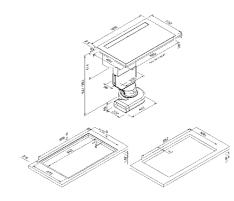
5GB 72290AU



Suitable for gas hob

5GB 61151AU

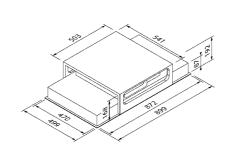
# Downdraft



Stand-alone hob, integrated extractor fan

5IX 99290AU

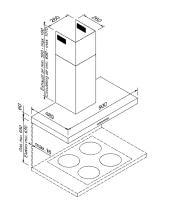
# Ceiling fans



Suitable for ceiling fan

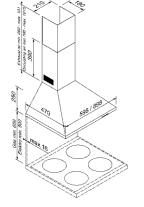
5DD 72555AU

### Wall flues Flat Hood



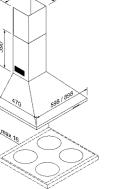
Suitable for wall flue

5DB 69253AU



Suitable for wall flue

5DW 66750AU

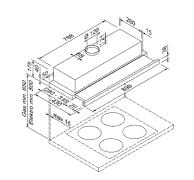


5DW 69750AU

Suitable for flat hood

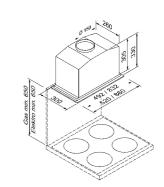
5DA 36258AU

## Fan module



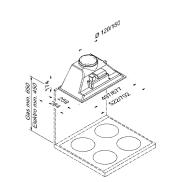
Suitable for flat hood

5DA 39258AU



Suitable for fan module

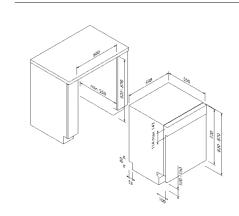
5DA 45450AU 5DA 49450AU



Suitable for fan module

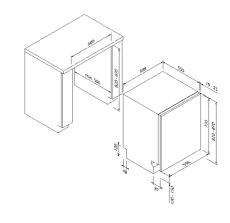
5DA 15250AU 5DA 15151AU 5DA 17250AU 5DA 17151AU

# Dishwashers



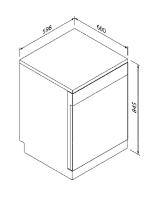
Suitable for dishwasher | fully integrated

5VI 310AU



Suitable for dishwasher | fully integrated

5VF 420AU



Suitable for dishwasher | free-standing

5VS 400AU

Technical drawings



# Service



By opting for Blaupunkt appliances, you have chosen a piece of premium kitchen equipment. Our professional service is available to assist you after the purchase. Our qualified employees are pleased to remain at your disposal. Our customer service experts for Blaupunkt integrated kitchen appliances will professionally answer all questions about the appliances. Here you can obtain all information on handling, functions and performance.

Blaupunkt integrated kitchen appliances / customer service, repair service, user support, spare parts and accessories.

Tel.: 1800 252 878 658 1800 BLAUPUNKT

customercare@blaupunktau.com



Register your new device on: blaupunktau.com

www.blaupunktau.com www.blaupunkt-einbaugeraete.com

Nikpol Pty Ltd

www.nikpol.com.au 1300 645 765 sales@nikpol.com.au

